

MODEL 711 - INCREMENTAL SHAFT ENCODER



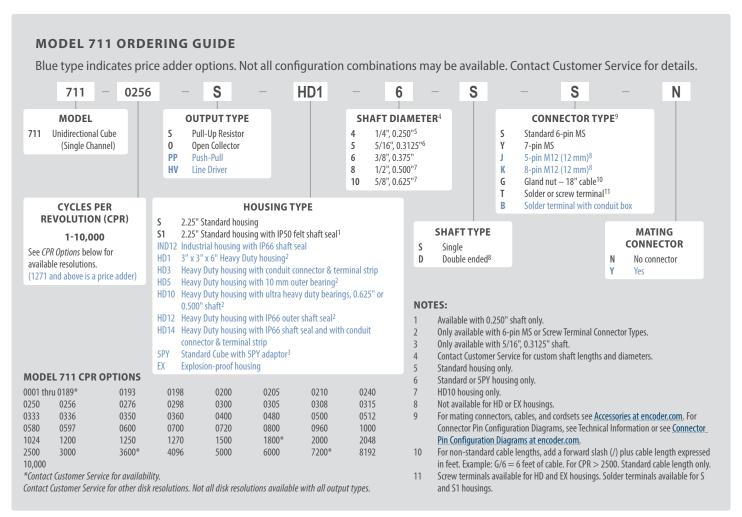
FEATURES

The original industry-standard Cube Versatile housing styles Unidirectional output Resolutions available to 10,000 CPR

The Model 711 Accu-Coder™ is the original, industry standard cube encoder. Designed for compatibility with most programmable controllers, electronic counters, motion controllers, and motor drives, it is ideally suited for applications that require a simple, symmetrical, unidirectional square wave output in a single channel format. Critical performance specifications for the most popular resolutions and advanced Opto-ASIC circuitry – a single chip design that eliminates many board level components – increase the reliability of an already dependable and durable encoder. With new options continually being added, the Model 711 excels in a wide variety of industrial applications.

COMMON APPLICATIONS

Feedback for counters, PLCs & motors, measuring for packaging, filling & material handling machines, wire winding, film extrusion



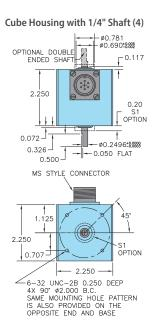


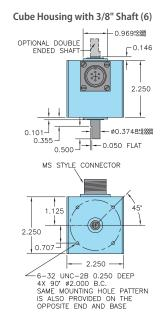
MODEL 711

MODEL 711 SPECIFICATIONS	Electrical ProtectionReverse voltage and output short circuit protected. NOTE: Sustainer reverse voltage may result in permanent damage.
Common to all Cube Housing Styles Electrical Input Voltage	Symmetry

STANDARD CUBE HOUSING (S, S1) SPECIFICATIONS

STANDARD CUBE HOUSING (S, S1)











MODEL 711

W	Δ١	/F	FΩ	RN	DI	AC	RA	M
vv	α	-		IVIV	··	\neg	1 I \ /-	MAI

]	l
OUTPUT A		

WIRING TABLE

For EPC-supplied mating cables, refer to wiring table provided with cable.

Function	Gland Cable [†] Wire Color	5-pin M12	8-pin M12	10-pin MS	7 pin MS HV	7-pin MS O,S PP	6-pin MS HV, No Index	6-pin MS O,S PP	Term. Block HV, No Index	Term. Block O,S HV,PP
Com	Black	3	7	F	F	F	A	A,F	1	1,6
+VDC	Red	1	2	D	D	D	В	В	2	2
Α	White	4	1	А	А	A	С	D	3	4
A'	Brown		3	Н	С		D		4	
Case				G	G	G				
Shield	Bare									

[†]Standard cable is 24 AWG conductors with foil and braid shield.

CUBE PIVOT MOUNTING BRACKETS

176430-01 Single Pivot

176431-01 Double Pivot

176430-02 Spring Loaded Single Pivot

176431-02 Spring Loaded Double Pivot

Encoder sold separately.

Dual Wheel



Single Wheel (shown with Torsion Spring)





CUBE HOUSINGS

INDUSTRIAL CUBE HOUSING (IND12)

This more robust unit meets requirements between Standard and Heavy Duty housings while retaining the Cube design. The Industrial 12 (IND12) model features an IP66 shaft seal. The tough, sealed aluminum housing has a wall thickness of 0.187" and offers greater protection from wash down, sprays, dust, moisture, shock, vibration, and other hazards found in industrial environments.

Industrial Cube Housing (IND12) Specifications

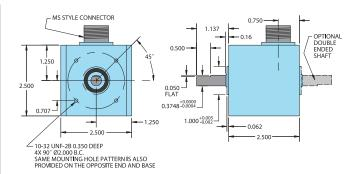
Refer to all Standard Cube Housing specifications except as follows:

Mechanical

Shaft Size0.375" diameter
Shaft Type.....Single- or double-ended shaft
available
Radial Loading......40 lb maximum

Axial Loading......30 lb maximum

Starting Torque3 oz-in starting torque w/IP66 shaft seal



All dimensions are in inches with a tolerance of +0.005" or +0.01" unless otherwise specified

HEAVY DUTY CUBE HOUSING (HD12)

The Heavy Duty housing uses a separate 0.375" diameter external shaft and bearing assembly to rotate the shaft of an internally mounted Cube Housing. This provides mechanical isolation from external loads and stress. A flexible coupling between the external shaft and the encoder protects the internal unit from axial and radial loading. The 0.250" aluminum walls protect the encoder from external shock, vibration, and the outside environment.

Heavy Duty Housing Options

HD1 Heavy Duty 3" x 6" housing

HD3 Heavy Duty w/conduit connector (threaded for 0.500" NPT Conduit) and terminal strip

HD5 Heavy Duty w/10 mm outer bearing

HD12* Heavy Duty w/IP66 rated outer shaft seal

HD14* Heavy Duty w/IP66 rated outer shaft seal, conduit connector (threaded for 0.500" NPT Conduit), and terminal strip

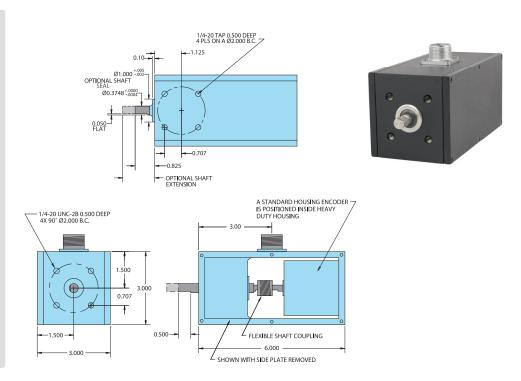
*These units have an outer boss diameter of 1.000"

Heavy Duty Cube Housing (HD12) Specifications

Refer to all cube specifications except as follows:

Mechanical

Max Speed	.6000 RPM
Shaft Size	.0.375"
Rotation	.Either direction
Radial Loading	.40 lb maximum (50 lb for HD 5)
Axial Loading	.30 lb maximum (35 lb for HD 5)
Bearings	.Precision ABEC ball bearings
Starting Torque	.1 oz-in; 3 oz-in w/IP66 seal
Mounting	.Tapped holes face and base
Weight	.3.25 lb

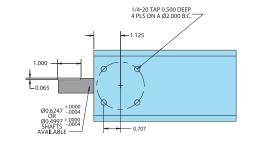




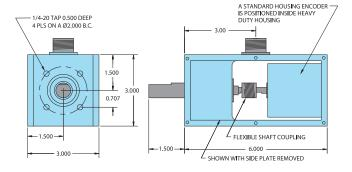
CUBE HOUSINGS

ULTRA HEAVY DUTY CUBE HOUSING (HD10)

The HD10 Ultra Heavy Duty encoder is designed for use in applications with severe shaft loading conditions. The HD10 offers two shaft sizes: 0.500" and 0.625". Shaft material is 303 stainless steel. Bearings are conservatively rated at 95 lb radial and 60 lb axial shaft loading. IP66 shaft seal is standard on all units. The HD10 Ultra Heavy Duty housing uses a larger external shaft and R10 bearing assembly to rotate the shaft of an internally mounted Cube Housing. This provides mechanical isolation from external loads and stress. A flexible coupling between the external shaft and the encoder protects the internal unit from axial and radial loading. The 0.250" aluminum walls protect the encoder from external shock, vibration, and the outside environment.







All dimensions are in inches with a tolerance of +0.005" or +0.01" unless otherwise specified

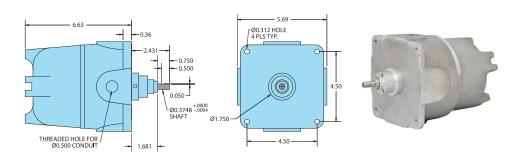


CUBE HOUSINGS

EXPLOSION-PROOF HOUSING (EX)

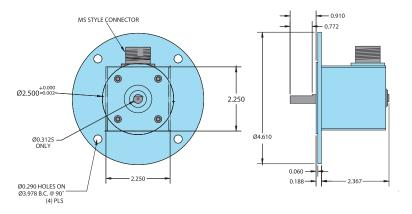
An explosion-proof housing is available for installing the Cube Series Accu-Coder™ in hazardous locations. The Cube Series encoder is mounted within the explosion-proof housing and is coupled to the 0.375" shaft assembly by a flexible shaft coupling. This decreases radial and axial loading on the internal encoder shaft and bearings to ensure long life. Electrical connection to the Accu-Coder™ is by an internal barrier terminal strip. A threaded hole for 0.500" NPT conduit is provided.

Explosion-Proof Housing (EX) Specifications The explosion-proof housing is designed to meet the following: NEC Class 1, Groups C and D NEC Class 2, Groups E, F, and G UL Standard 1203 Class 1, Division 1, Groups C and D Class 2, Division 1, Groups E, F, and G CSA Standard C 22.2 No. 30-M 1986 NEMA 7 and NEMA 9 Refer to all cube specifications except as follows: Mechanical4000 RPM Max Speed..... Radial Loading.....30 lb operating Axial Loading......10 lb operating Weight6 lb FinishUnpainted Aluminum



CUBE SERIES OPTIONAL 5PY ADAPTOR (175443)

The all aluminum optional 5PY adaptor allows any standard housing Cube Series encoder to replace DC tachometer technology. The 5PY adaptor is interchangeable with any 5PY tach generator.



All dimensions are in inches with a tolerance of +0.005" or +0.01" unless otherwise specified.



Order standard housing Cube Series Accu-Coder $^{\text{TM}}$ with 5/16" shaft and specify part #175443.