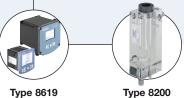
8232









multiCELL transmitter/controller Type 8200 Analytical measurement chamber

The 8232 from Bürkert is an electrochemical sensor designed for the measurement of the free chlorine concentration generated from inorganic sources (chlorine gas, sodium hypochlorite solution,...).

Type 8232 offer a range of three models:

- the "Trace" chlorine sensor (zero-chlorine) with three electrodes is suitable for the measuring of chlorine at very low concentrations. The membrane of this sensor is protected against biofouling. The sensor works in water without chlorine up to four weeks. It is available with a voltage output on a four-pin fixed connector.
- the chlorine sensor with three electrodes has a sensor with greatly reduced pHdependency. This model delivers a current output on a M12 connector and is designed to be used in a swimming pool, drinking or sea water. The fluid must contain a minimum chlorine concentration (≥0.1 ppm).
- the chlorine sensor with two electrodes delivers a current output on a M12 connector. It is designed to be used using in a swimming pool, drinking or process water. The fluid to be measured must not contain any surfactants or abrasive particles and its pH value must be at a constant level. The fluid must contain a minimum chlorine concentration (≥0.1 ppm).

Chlorine Sensor

- Chlorine sensor "Trace" with three electrodes for measuring at low concentration
- Chlorine sensor with three electrodes and greatly reduced pH dependency
- Chlorine sensor with two electrodes for standard applications at constant pH

O an anal data	
General data	u
Compatibility	with probe holder Type 8200 version analytical measur- ing chamber (see corresponding data sheet)
Fluid temperature	Temperature range depends on the used sensor. Refer to the corresponding instruction manual or technical data on next page. If the temperature ranges given for the holder and the used sensor are different, use the most restrictive range.
Fluid pressure	Pressure range depends on the used sensor. Refer to the corresponding instruction manual or technical data on next page. If the pressure ranges given for the holder and the used sensor are different, use the most restrictive range. Pressure drops are not allowed; the membrane could be damaged
Fluid flow rate	1530 l/h mounted in analytical measurement cham- ber 8200, the measuring value depends on the flow rate (Ensure constant flow rate)
Temperature compensation	automatic (integrated temperature sensor)
Fluidic connection	see corresponding data sheet "Analytical measurement chamber" Type 8200
Environment	
Ambient temperature	
Operation	Depend on the sensor model, but same temperature as the fluid (see next page)
Storage	 Probe: +5+40 °C (+41+104 °F) (frost protected, dry and without electrolyte) Membrane cap: used membrane caps cannot be stored Electrolyte: +5+35 °C (+41+95 °F) (1 year in original bottle protected from sunlight)
Relative humidity	<90%, without condensation
Height above sea level	max. 2000 m



Technical data (continued)

Sensor	Chlorine sensor "Trace" (zero-chlorine)	Chlorine sensor with 3 electrodes	Chlorine sensor with 2 electrodes	
Materials	Microporous hydrophilic membrane, PVC, stainless steel 1.4571 see materials view drawing	Microporous hydrophilic membrane, PVC-U, stainless steel 1.4571 see materials view drawing	Semi permeable hydrophobic mem- brane, PVC-U see materials view drawing	
Chlorine sensor	Membrane covered - amperometric potentiostatic 3 electrodes system with electronic inside	Membrane covered - amperometric potentiostatic 3 electrodes system with electronic inside	Membrane covered - amperometric 2 electrodes system with electronic inside	
Membrane cap	M48.2 with intern holder (G-holder)	M48.4E (M48.4S for sea water on request)	M20.2	
Maintenance ¹⁾ Control of the measuring signal Change of the membrane cap Change of the	Once a week recommended Once a year recommended	Once a week recommended Once a year recommended	Once a week recommended Once a year recommended	
electrolyte	Every 36 months recommended	Once a year recommended	Every 36 months recommended	
Chlorine measure- ment Measuring range Sensor resolution Polarization time Response time (t90) Zero point adjustment	0.0052 ppm 0.001 ppm After first start-up and maintenance operations approx. 2 hours 120 s not necessary	0.0120 ppm 0.01 ppm After first start-up and maintenance operations approx. 2 hours 120 s not necessary	0.0120 ppm 0.01 ppm After first start-up and maintenance operations approx. 1 hour 30 s not necessary	
Slope calibration	With the 8619 multiCELL*, • generate a stable chlorine concen- tration in the measuring water, use DPD-1 method • if no chlorine in the measuring water is allowed, use an external calibration equipment (see accessories ordering chart on page 6) and the DPD-1 method	With the 8619 multiCELL*, by the an- alytical determination DPD-1 method (Reference value)	With the 8619 multiCELL*, by the an- alytical determination DPD-1 method (Reference value)	
	· 3 %/month	· 1 %/month	· 1 %/month	
Interferences	 CIO₂, O₃ influence the signal strongly high concentrations of bound chlorine may influence the sensor reducing agents can influence the measuring value 	 CIO₂, O₃ influence the signal strongly high concentrations of bound chlorine may influence the sensor 	 CIO₂, O₃. Electrolytically generated chlorine with a cell without membrane can disturb measurement 	
Fluid	Water having similar qualities to drinking water	 Swimming pool water, drinking wa- ter, sea water Surfactants are partially tolerated 	Swimming pool water, drinking wa- ter, service water, process water free of any surfactants with constant pH value	
Chlorination agents	Inorganic chlorine compounds : NaOCI (sodium hypochlorite), Ca(OCI) ₂ , chlorine gas, electrolytically gener- ated chlorine	Inorganic chlorine compounds : NaOCI (sodium hypochlorite), Ca(OCI) ₂ , chlorine gas, electrolytically gener- ated chlorine	Inorganic chlorine compounds : NaOCI (sodium hypochlorite), Ca(OCI) ₂ , chlorine gas, chlorine electrolysis with membrane cell (unsuitable: chlorine electrolysis without membrane cell)	
Fluid pH range	рН 6.5рН 9	рН 4рН 9	pH 6pH 8 (attention to the dissociation equilibrum HOCI, pH has to be constant)	
Max. fluid pressure	0.5 bar (no pressure drops) (7.25 PSI)	3.0 bar (no pressure drops) (7.25 PSI)	1 bar (no pressure drops) (14.5 PSI)	
Fluid temperature	0+40 °C (+32+104 °F)	0+45 °C (+32+113 °F)	0+45 °C (+32+113 °F)	
Reference electrolyte	EMST1 gel	ECS2.1 gel	ECL1	
Temperature sensor	Yes	Yes	Yes	
Electrical connector	4 pin fixed hermaphroditic connector	5 pin M12 connector (male)	5 pin M12 connector (male)	
Application			Monitoring chlorine at constant pH	

⁹ Depends strongly on the water quality; Values are recommendations for drinking water quality ²⁾ Avoids fouling effects on the membrane in water without any chlorine for up to four weeks.

* NOTE: Analogue Input Board necessary. Software version of Input board must be A.03.00 or higher; otherwise contact your local Bürkert support.



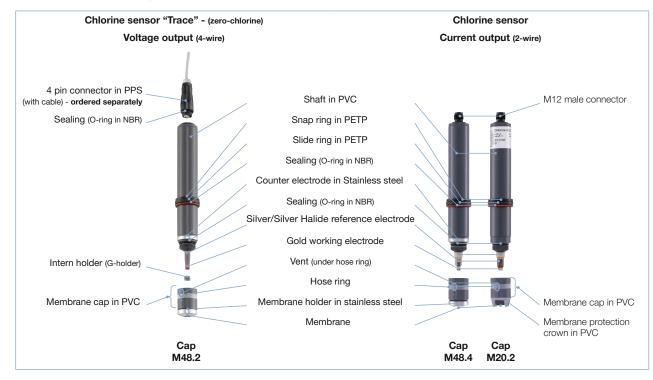
Technical data (continued)

Electrical data						
Sensor	Chlorine sensor "Trace" (zero-chlorine)	Chlorine sensor with 3 electrodes	Chlorine sensor with 2 electrodes			
Operating voltage	930 V DC, filtered and regulated (otherwise the probe may be damaged)	1230 V DC, filtered and regulated (through the 8619 multiCELL Transmitter/ Controller)	1230 V DC, filtered and regulated (through the 8619 multiCELL Transmitter/ Controller)			
Current consumption	20 mA approx.	4 mA approx. (max. current by overload- ing: 30 mA)	4 mA approx. (max. current by overload- ing: 30 mA)			
Output (only for connection to 8619 multiCELL)	Voltage: • Analog 02000 mV (max. 2500 mV) • galvanically insulated	 Current: 420 mA (uncalibrated - 16 mA/measuring range in ppm=nominal slope in mA/ppm) not galvanically insulated* Max. loop impedance: 50 Ω at 12 V DC, 900 Ω at 30 V DC 	Current: • 420 mA (uncalibrated - 16 mA/meas- uring range in ppm = nominal slope in mA/ppm) • not galvanically insulated* • Max. loop impedance: 50 Ω at 12 V DC, 900 Ω at 30 V DC			

* A potential-free electrical connection is necessary as the chlorine sensor is not equipped with a galvanic isolation.

Standards, directives and certifications		
	The applied standards, which verify conformity with the EU Directives, can be found on the EU Type Examina- tion Certificate and/or the EU Declaration of conformity (if applicable)	

Materials view drawing





Principle of operation

The chlorine sensor is a two or three-electrode measuring system (depends on variant) covered with a membrane. The membrane cap filled with a special electrolyte, protects the working and reference electrodes from direct contact with the measuring water. With this measuring method, ionic substances in the water are held back by the membrane, whereas the substance to be determined (disinfectant or chlorine) can pass through the membrane without restriction. The diffusion of the substance through the membrane ensures that the concentrations on both sides of the membrane are equal and causes an electrical signal on the working electrode.

The 2-electrode measuring system consists of a working electrode and a reference electrode, between which a certain voltage (polarization voltage) is applied. The 3-electrode measuring system consists of a working electrode, a reference electrode and a counter electrode. The measuring signal at the working electrode is proportional to the concentration of the disinfectant or to the chlorine concentration and is amplified by the electrode approximation of the disinfectant or to the chlorine concentration and is

amplified by the electronics of the sensor. The measuring signal is independent from the temperature of the measuring water due to an integrated temperature compensation.

The calibration is done with a transmitter/controller (Type 8619 recommended) with a reference value.

Installation of the sensor



The requirements for maintaining and monitoring a constant flow rate of the analysed water, necessitate the use of an appropriate measuring chamber. Thus the sensor Type 8232 has to be installed in the analytical measuring chamber Type 8200. Otherwise the liability for a proper function of the sensor will be declined.

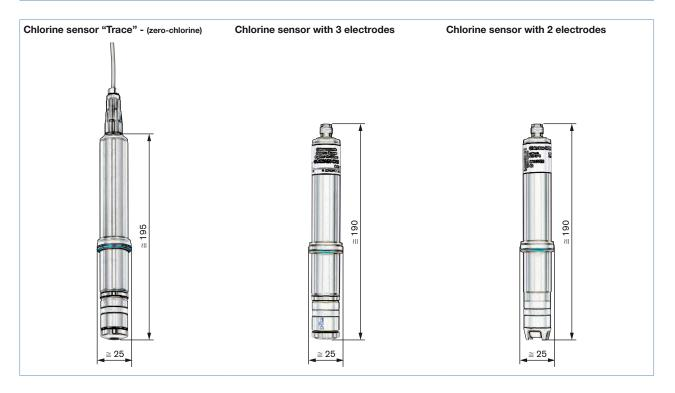
This analytical measurement chamber has to be installed so that the inserted chlorine sensor is in an upright position, and so that the incoming flow rate comes from the bottom up to the membrane.

Gas bubbles at the membrane leads to incorrect measuring signals.

For continuous flow monitoring, an inductive flow switch is available optionally, to be mounted in the analytical measurement chamber type 8200.

Do not install the sensor in the main pipe. Measure only in bypass with use of the analytical measuring chamber Type 8200.

Dimensions [mm]





Ordering information for complete chlorine measuring system

A complete chlorine measuring system consists of a chlorine sensor Type 8232, a connector with cable (depends on the version of the Type 8232), an analytical measurement chamber Type 8200, an electrolyte (the delivery includes one electrolyte bottle) and the multiCELL controller Type 8619*.

- The following information is necessary for the selection of a complete system:
- •Article no. of the analytical measurement chamber Type 8200 (see ordering chart for accessories , p. 6 or separate data sheet)
- •Article no. of the desired chlorine sensor Type 8232 (see ordering chart, p. 5)
- •Article no. of the connector with cable (see ordering chart, p. 6)
- •Article no. of the multiCELL controller Type 8619 (see separate data sheet)

ightarrow You have to order the components separately.



* NOTE: Analogue Input Board necessary.

Software version of Input board must be the version A.03.00 or higher; otherwise contact your local Bürkert support.

Ordering chart for chlorine sensor

Version		Description	Number of elec- trodes	Measuring range	Output	Electrical connection	Article no.
0)]	Chlorine sensor "Trace" (zero-chlorine)	Measures at very low chlo- rine concentrations	3	0.0052 ppm	02000 mV (max. 2500 mV)	4 pin fixed hermaph- roditic connector	565164 🛒
0)))	Chlorine sensor with 3 electrodes	Measures the concentration of free chlorine with greatly reduced pH dependency	3	0.0120 ppm	420 mA	5 pin M12 male connector	568523 👾
	Chlorine sensor with 2 electrodes	Measures the concentration of free chlorine	2	0.0120 ppm	420 mA	5 pin M12 male connector	568524 👾

Note: Each sensor is delivered with 100 ml Electrolyte and one membrane cap.

Further versions on request

```
Electrical connection
```

Screw terminal

Additional

Measurement parameter (total chlorine, chlorine dioxyde, or others)



Feature overview for sensor selection

	Chlorine sensor "Trace" (zero-chlorine)	Chlorine sensor with 3 electrodes	Chlorine sensor with 2 electrodes
Works in water without chlorine for up to four weeks	Yes	No	No
Galvanically isolated	Yes	No	No
Greatly reduced pH dependency	Yes ¹⁾	Yes	No
Surfactants are partially tolerated	Yes	Yes	No
Temperature compensation	Yes	Yes	Yes
Zero-Point stability	Yes	Yes	Yes
Membrane covered	Yes	Yes	Yes
Two-wire device	No	Yes	Yes

¹⁾ Chlorine sensor "Trace" has a higher pH dependency compared to the chlorine sensor with 3 electrodes

Ordering chart for accessories


Descri	ption	Article no.
Analyti	cal measurement chamber Type 8200	569221 👾
Flow s	witch for analytical measurement chamber, PNP, 2 m cable	772858 🛒
Electro	lyte for Chlorine sensor "Trace" (zero-chlorine) with 3 electrodes (Article no. 565 164), EMST1 gel, 100 ml	566060 🐙
Electro	lyte for chlorine sensor with 3 electrodes (Article no. 568 523), ECS2.1 gel, 100 ml	566059 👾
Electro	lyte for chlorine sensor with 2 electrodes (Article no. 568 524), ECL1, 100 ml	566058 🛒
- (()))	Membrane cap for Chlorine sensor "Trace" (zero-chlorine) with 3 electrodes, M48.2 with intern holder (G-holder)	566057 🛒
	Membrane cap for chlorine sensor with 3 electrodes, M48.4E for standard water quality	568557 🛒
	Membrane cap for chlorine sensor with 3 electrodes, M48.4S for sea water quality	568558 🛒
1	Membrane cap for chlorine sensor with 2 electrodes, M20.2	566056 🛒
Externa	al calibration device ¹⁾	565163 🛒
4 pin h	ermaphroditic connector with cable (for Chlorine sensor "Trace" only)	565385 🛒
	5 pin M12 female straight cable plug moulded on cable (2 m, shielded)	438680 🛒
Photometer MD100, measuring range 0.016 ppm		566393 🚎
DPD-1	reagent (100 Tablets)	566394 🚎

¹⁾ Only needed if measuring water containing no chlorines

8232



Interconnection possibilities with other Bürkert devices



www.burkert.com

In case of special application conditions, please consult for advice.

Subject to alteration. © Christian Bürkert GmbH & Co. KG

1007/5_EU-en_00895271